JACKSON COUNTY AVIATION TECH PARK

45 MINUTE DRIVE-TIME (COUNTY LEVEL)







WORKFORCE

467,151 CIVILIAN LABOR FORCE **417,035** TOTAL EMPLOYMENT

40,708 MANUFACTURING EMPLOYMENT



\$46,519

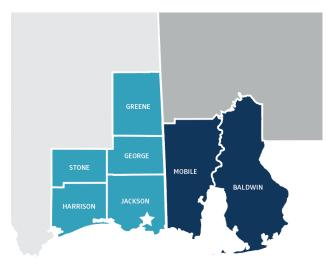
AVERAGE MANUFACTURING WAGE

\$71,080

OCCUPATIONAL REPORT

SOC CODE	TITLE	EMPLOYED (Place of Residence)	UNEMPL	EMPLOYED (TRANSFER- ABLE SKILLS)	UNEMPL (TRANSFER- ABLE SKILLS)	AVERAGE WAGE
51-2092	Team Assemblers	2,620	303	2,480	163	\$34,900
51-1011	First-Line Supervisors of Production and Operating Workers	2,295	86	3,807	138	\$72,600
51-9061	Inspectors, Testers, Sorters, Samplers, and Weighers	1,538	88	3,818	271	\$53,100
53-7062	Laborers and Freight, Stock, and Material Movers, Hand	7,389	590	18	2	\$28,800
51-4041	Machinists	1,051	60	1,015	65	\$50,500
51-9111	Packaging and Filling Machine Operators and Tenders	431	28	10,339	854	\$32,100
51-4121	Welders, Cutters, Solderers, and Brazers	2,783	235	11,409	912	\$52,900
51-2028	Electrical, Electronic, and Electromechanical Assemblers, Except Coil Winders, Tapers, and Finishers	261	10	21	1	\$34,000
49-9041	Industrial Machinery Mechanics	1,965	49	7,331	376	\$60,000
41-4012	Sales Representatives, Wholesale and Manufacturing, Except Technical and Scientific Products	2,913	103	576	20	\$68,200
43-5071	Shipping, Receiving, and Inventory Clerks	1,461	90	18,547	1,142	\$40,100
51-4031	Cutting, Punching, and Press Machine Setters, Operators, and Tenders, Metal and Plastic	411	22	9,987	759	\$45,100
11-1021	General and Operations Managers	6,134	227	15,361	559	\$104,300
51-9198	HelpersProduction Workers	1,395	167	13,183	1,097	\$25,900
17-2112	Industrial Engineers	778	16	1,881	54	\$99,600
53-7051	Industrial Truck and Tractor Operators	1,724	117	12,429	855	\$35,600
49-9071	Maintenance and Repair Workers, General	4,045	207	289	14	\$35,100
53-7064	Packers and Packagers, Hand	1,169	117	12,057	1,044	\$23,300
15-1256	Software Developers and Software Quality Assurance Analysts and Testers	1,817	35	3,370	57	\$84,200
51-2099	Assemblers and Fabricators, All Other	513	57	2,620	303	\$34,800

Data Sources: JobsEQ; Data as of 2021Q2



GUI F OF MEXICO

AREA PROFILE

The Jackson County Aviation Tech Park 45 minute drive-time is defined as the counties of Greene, Stone, George, Harrison, Jackson, Mobile (AL), and Baldwin (AL).

Within this region, approximately **142,322** people have monthly earnings of between **\$1,251** to **\$3,333**.

52.6% of the workers in this earnings bracket are between the ages of **30 and 54 years**. **26.1%** are age **29 or younger**, and **21.3%** are age **55 or older** (table 1).

TABLE 1 - JOBS BY WORKERS AGE

(Workers Earning \$1,251 to \$3,333 per month)

2018

SHARE

COLINIT

	COOITI	SIIIAILE
Age 29 or younger	37,104	26.1%
Age 30 to 54	74,873	52.6%
Age 55 or older	30,345	21.3%
TOTAL PRIMARY JOBS	142,322	100.0%

Within this region and earnings bracket, 16.9% are employed in Healthcare and Social Assistance, 16.7% in Retail Trade, and 16.1% in Accommodation and Food Services. **4.9% are employed in Manufacturing.** (table 2).

TABLE 2 - JOBS BY NAICS INDUSTRY SECTOR

(Workers Earning \$1,251 to \$3,333 per month)

2018

SHARE

COUNT

	COOIVI	JIIAKE
Agriculture, Forestry, Fishing and Hunting	1,023	0.7%
Mining, Quarrying, and Oil and Gas Extraction	60	0.0%
Utilities	581	0.4%
Construction	8,115	5.7%
Manufacturing	6,949	4.9%
Wholesale Trade	3,823	2.7%
Retail Trade	23,722	16.7%
Transportation and Warehousing	4,001	2.8%
Information	1,271	0.9%
Finance and Insurance	4,280	3.0%
Real Estate and Rental and Leasing	3,178	2.2%
Professional, Scientific, and Technical Services	4,988	3.5%
Management of Companies and Enterprises	1,038	0.7%
Administration & Support, Waste Management	9,670	6.8%
Educational Services	10,031	7.0%
Health Care and Social Assistance	24,090	16.9%
Arts, Entertainment, and Recreation	1,490	1.0%
Accommodation and Food Services	22,948	16.1%
Other Services (excluding Public Admin)	4,008	2.8%
Public Administration	7,056	5.0%

COMMUTING PATTERNS

A **majority of the workers** in this earnings bracket live **less than 10** miles from work. **28.4%** live **10-24** miles from work, and **11.8%** live **greater than 50** miles from work (table 3).

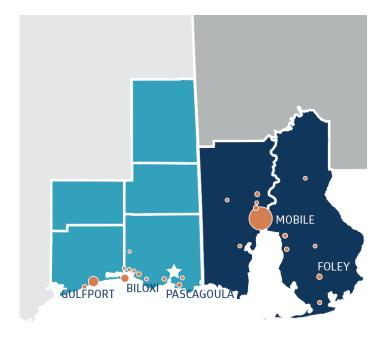
The largest amount of workers in this earnings bracket live in the **City of Mobile**, **AL**, followed by the cities of Gulfport, MS, Biloxi, MS, Prichard, AL, Daphne, AL and Foley, AL (table 4).

TABLE 3 - DISTANCE TRAVELED FROM HOME TO WORK WITHIN REGION

(Workers Earning \$1,251 to \$3,333 per month)

2018 COUNT SHARE

	COOM	SHAKE
Less than 10 miles	70,848	49.8%
10 to 24 miles	40,371	28.4%
25 to 50 miles	14,367	10.1%
Greater than 50 miles	16,736	11.8%
TOTAL PRIMARY JOBS	142,322	100.0%



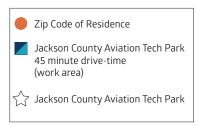


TABLE 4 - WHERE WORKERS LIVE WHO WORK IN REGION

(Workers Earning \$1,251 to \$3,333 per month)

2018

	COUNT	SHARE
Mobile, AL	25,638	18.0%
Gulfport, MS	9,290	6.6%
Biloxi, MS	5,755	4.1%
Prichard, AL	3,100	2.2%
Daphne, AL	2,742	1.9%
Foley, AL	2,703	1.9%
Pascagoula, MS	2,501	1.8%
Tillmans Corner, AL	2,363	1.7%
Gautier, MS	2,277	1.6%
Ocean Springs, MS	2,024	1.4%
Fairhope, AL	1,917	1.3%
Saraland, AL	1,710	1.2%
Long Beach, MS	1,679	1.2%
Gulf Shores, AL	1,570	1.1%
D'Iberville, MS	1,520	1.1%
Moss Point, MS	1,499	1.1%
St. Martin, MS	1,247	0.9%
Bay Minette, AL	1,199	0.8%
Gulf Hills, MS	1,147	0.8%
Chickasaw, AL	1,040	0.7%
Latimer, MS	950	0.7%
Semmes, AL	876	0.6%
Robertsdale, AL	829	0.6%
Theodore, AL	813	0.6%
Gulf Park Estates, MS	760	0.5%
ALL OTHER LOCATIONS	63,451	45.6%